# NSSE 2015 Snapshot



## **East Stroudsburg University of Pennsylvania**

## A Summary of Student Engagement Results

Student engagement represents two critical features of collegiate quality. The first is the amount of time and effort students put into their studies and other educationally purposeful activities. The second is how institutional resources, courses, and other learning opportunities facilitate student participation in activities that matter to student learning. NSSE surveys first-year and senior students to assess their levels of engagement and related information about their experience at your institution.

**Comparison Group** The comparison group

featured in this report is

PASSHE

See your Selected Comparison Groups report for details.

This *Snapshot* is a concise collection of key findings from your institution's NSSE 2015 administration. We hope this information stimulates discussions about the undergraduate experience. Additional details about these and other results appear in the reports referenced throughout.

Engagement Indicators			Your students of	•
Sets of items are grouped into ten			PASSHE	
Engagement Indicators, organized	Theme	Engagement Indicator	First-year	Senior
under four broad themes. At right are summary results for your	Academic Challenge	Higher-Order Learning		
nstitution. For details, see your Engagement Indicators report.		Reflective & Integrative Learning		
Engagement matculors report.		Learning Strategies	Δ	
Key:		Quantitative Reasoning		
Your students' average was significantly higher (p < .05) with an effect size at least .3 in magnitude.	Learning	Collaborative Learning		
<ul> <li>Your students' average was significantly</li> <li>△ higher (p &lt; .05) with an effect size less than .3 in magnitude.</li> </ul>	with Peers	Discussions with Diverse Others		Δ
No significant difference.	Experiences	Student-Faculty Interaction		
<b>Your students' average</b> was significantly was lower ( $p < .05$ ) with an effect size less than .3 in magnitude.	with Faculty	Effective Teaching Practices		
<b>Your students' average</b> was significantly lower ( $p < .05$ ) with an effect size at least .3 in magnitude.	Campus Environment	Quality of Interactions		
		Supportive Environment		

## **High-Impact Practices**

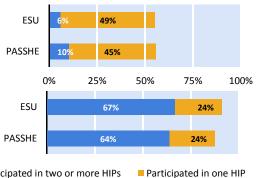
Due to their positive associations with student learning and retention, special undergraduate opportunities are designated "highimpact." For more details and statistical comparisons, see your High-Impact Practices report.

#### First-year

Learning Community, Service-Learning, and Research w/Faculty

#### Senior

Learning Community, Service-Learning, Research w/Faculty, Internship, Study Abroad, and Culminating Senior Experience



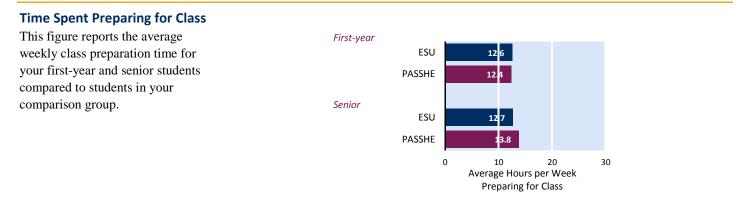
Participated in two or more HIPs



# East Stroudsburg University of Pennsylvania

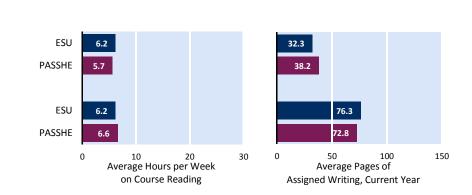
## **Academic Challenge: Additional Results**

The Academic Challenge theme contains four Engagement Indicators as well as several important individual items. The results presented here provide an overview of these individual items. For more information about the Academic Challenge theme, see your *Engagement Indicators* report. To further explore individual item results, see your *Frequencies and Statistical Comparisons*, the *Major Field Report*, the *Online Institutional Report*, or the Report Builder—Institution Version.



#### **Reading and Writing**

These figures summarize the number of hours your students spent reading for their courses and the average number of pages of assigned writing compared to students in your comparison group. Each is an estimate calculated from two or more separate survey questions.

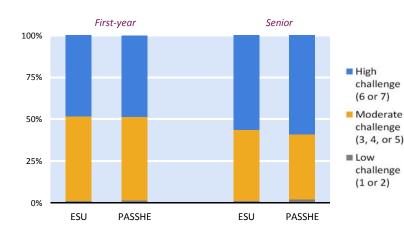


#### **Challenging Students to Do Their Best Work**

To what extent did students' courses challenge them to do their best work? Response options ranged from 1 = "Not at all" to 7 = "Very much."

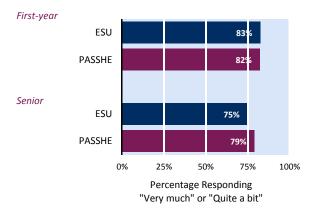
First-year

Senior



#### **Academic Emphasis**

How much did students say their institution emphasizes spending significant time studying and on academic work? Response options included "Very much," "Quite a bit," "Some," and "Very little."



# **NSSE 2015 Snapshot**



## East Stroudsburg University of Pennsylvania

## **Item Comparisons**

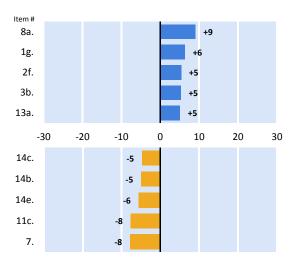
By examining individual NSSE questions, you can better understand what contributes to your institution's performance on Engagement Indicators and High-Impact Practices. This section displays the five questions<sup>a</sup> on which your first-year and senior students scored the highest and the five questions on which they scored the lowest, relative to students in your comparison group. Parenthetical notes indicate whether an item belongs to a specific Engagement Indicator or is a High-Impact Practice. While these questions represent the largest differences (in percentage points), they may not be the most important to your institutional mission or current program or policy goals. For additional results, see your Frequencies and Statistical Comparisons report.

#### **First-year**

#### **Highest Performing Relative to PASSHE**

Lowest Performing Relative to PASSHE					
Quality of interactions with students <sup>d</sup> (QI)					
Worked with a faculty member on activities other than coursework () $(SF)$					
Learned something that changed the way you understand an issue or $concep^{rac{b}{t}}$ (RI)					
Prepared for exams by discussing or working through course material w/other students (CL)					
Discussions with People of a race or ethnicity other than your $own^b$ (DD)					

Institution emphasis on using learning support services  $(...)^{t}$  (SE) Institution emphasis on providing support to help students succeed academically<sup>c</sup> (SE) Institution emphasis on providing opportunities to be involved socially (SE) Participated in a learning community or some other formal program where... (HIP) Assigned more than 50 pages of writing<sup>g</sup>



Percentage Point Difference with PASSHE

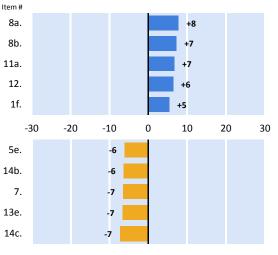


#### **Highest Performing Relative to PASSHE**

Discussions with People of a race or ethnicity other than your $own^b$ (DD)					
Discussions with People from an economic background other than your $own^\flat$ (DD)					
Participated in an internship, co-op, field exp., student teach., clinical placemt. (HIP)					
About how many courses have included a community-based project (service-learning)? (HIP)					
Explained course material to one or more students <sup>b</sup> (CL)					

#### **Lowest Performing Relative to PASSHE**

Instructors provided prompt and detailed feedback on tests or completed assignment $\!\!\!\!\!\!\!\!\!s$ (ET)					
Institution emphasis on providing support to help students succeed academicall $\ry$ (SE)					
Assigned more than 50 pages of writing <sup>g</sup>					
Quality of interactions with other administrative staff and offices () $^{d}$ (QI)					
Institution emphasis on using learning support services ( $\mathfrak{f}$ (SE)					



#### Percentage Point Difference with PASSHE

a. The displays on this page draw from the items that make up the ten Engagement Indicators (EIs), six High-Impact Practices (HIPs), and the additional academic challenge items reported on page 2. Key to abbreviations for EI items: HO = Higher-Order Learning, RI = Reflective & Integrative Learning, LS = Learning Strategies, QR = Quantitative Reasoning, CL = Collaborative Learning, DD = Discussions with Diverse Others, SF = Student-Faculty Interaction, ET = Effective Teaching Practices, QI = Quality of Interactions, SE = Supportive Environment. HIP items are also indicated. Item numbering corresponds to the survey facsimile included in youInstitutional Report and available on the NSSE website.

b. Combination of students responding "Very often" or "Often.' c. Combination of students responding "Very much" or "Quite a bit."

e. Percentage reporting at least "Some."

g. Estimate based on number of assigned writing tasks of various lengths.

d. Rated at least 6 on a 7-point scale.

f. Estimate based on the reported amount of course preparation time spent on assigned reading.



## East Stroudsburg University of Pennsylvania

## **How Students Assess Their Experience**

Students' perceptions of their cognitive and affective development, as well as their overall satisfaction with the institution, provide useful evidence of their educational experiences. For more details, see your *Frequencies and Statistical Comparisons* report.

### **Perceived Gains Among Seniors**

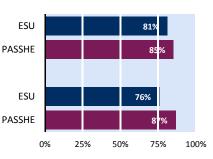
Students reported how much their experience at your institution contributed to their knowledge, skills, and personal development in ten areas.



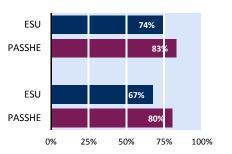
Students rated their overall experience at the institution, and whether or not they would choose it again.







Percentage Who Would "Definitely" or "Probably" Attend This Institution Again



## **Administration Details**

#### **Response Summary**

	Count	Resp. rate	Female	Full-time
First-year	392	24%	65%	95%
Senior	358	35%	69%	86%
Senior	358	35%	69%	86

See your *Administration Summary* and *Respondent Profile* reports for more information.

## **Additional Questions**

Your institution administered the following additional question sets: **Experiences with Information Literacy Pennsylvania State System of Higher Education** See your *Topical Module* and *Consortium* reports for results.

## What is NSSE?

NSSE annually collects information at hundreds of four-year colleges and universities about student participation in activities and programs that promote their learning and personal development. The results provide an estimate of how undergraduates spend their time and what they gain from attending their college or university. Institutions use their data to identify aspects of the undergraduate experience that can be improved through changes in policy and practice.

NSSE has been in operation since 2000 and has been used at more than 1,500 colleges and universities in the US and Canada. More than 90% of participating institutions administer the survey on a periodic basis.

Visit our website: nsse.indiana.edu