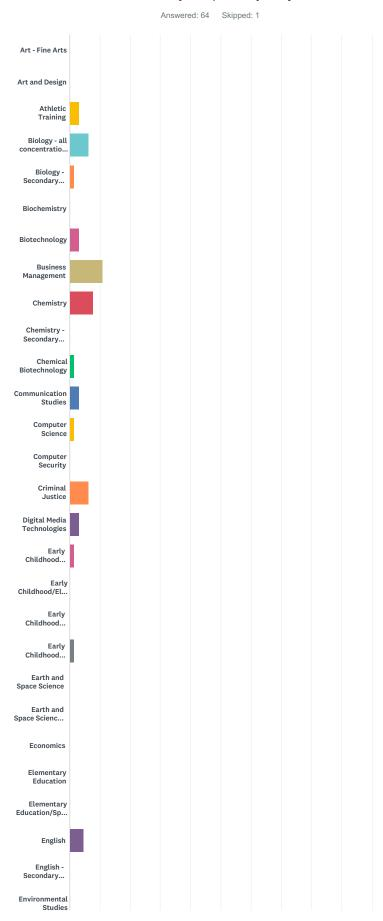
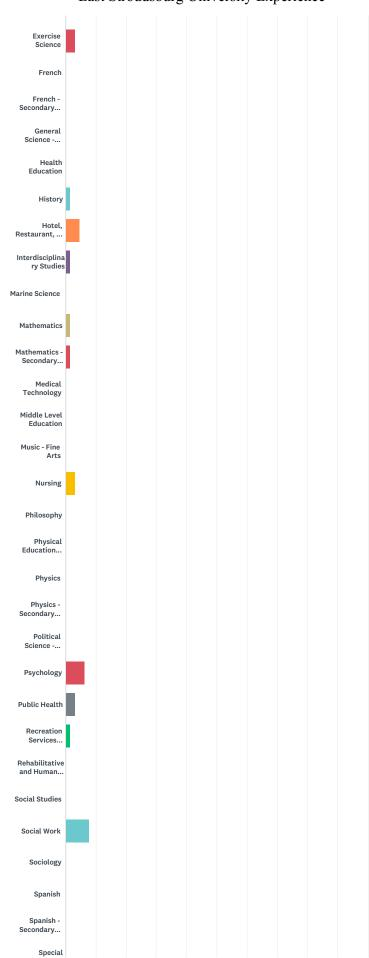
# Q1 Congratulations on this important milestone. So we can provide you with updates on your alma mater, please provide us the following contact information. Thank you!

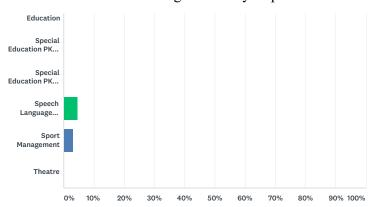
Answered: 60 Skipped: 5

ANSWER CHOICES	RESPONSES	
First Name	100.00%	60
Last Name	100.00%	60
Class Year	96.67%	58
Preferred E-Mail	100.00%	60
Home Address	93.33%	56
Home Phone	46.67%	28
Cell Phone	65.00%	39
Employer	43.33%	26
Business Title	36.67%	22
Business Address	21.67%	13
Business Phone	28.33%	17

### Q2 What is your primary major?



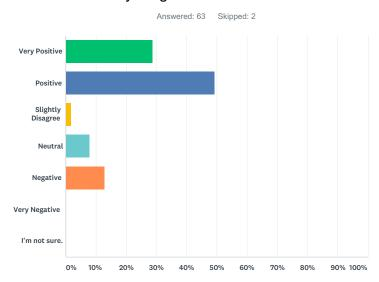




ANSWER CHOICES	RESPONSES	
Art - Fine Arts	0.00%	0
Art and Design	0.00%	0
Athletic Training	3.13%	2
Biology - all concentrations except education	6.25%	4
Biology - Secondary Education	1.56%	1
Biochemistry	0.00%	0
Biotechnology	3.13%	2
Business Management	10.94%	7
Chemistry	7.81%	5
Chemistry - Secondary Education	0.00%	0
Chemical Biotechnology	1.56%	1
Communication Studies	3.13%	2
Computer Science	1.56%	1
Computer Security	0.00%	0
Criminal Justice	6.25%	4
Digital Media Technologies	3.13%	2
Early Childhood Education	1.56%	1
Early Childhood/Elementary Education	0.00%	0
Early Childhood Professional Program	0.00%	0
Early Childhood Education (PreK-4)	1.56%	1
Earth and Space Science	0.00%	0
Earth and Space Science - Secondary Education	0.00%	0
Economics	0.00%	0
Elementary Education	0.00%	0
Elementary Education/Special Education	0.00%	0
English	4.69%	3
English - Secondary Education	0.00%	0
Environmental Studies	0.00%	0
Exercise Science	3.13%	2
French	0.00%	0
French - Secondary Education	0.00%	0
General Science - Secondary Education	0.00%	0
Health Education	0.00%	0
History	1.56%	1
Hotel, Restaurant, and Tourism Management	4.69%	3
Interdisciplinary Studies	1.56%	1
Marine Science	0.00%	0
Mathematics	1.56%	1

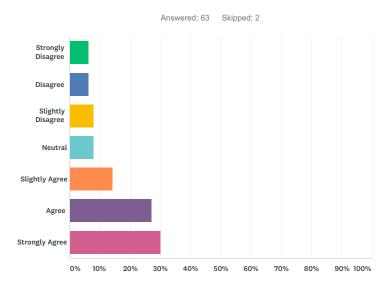
Mathematics - Secondary Education	1.56%	1
Medical Technology	0.00%	0
Middle Level Education	0.00%	0
Music - Fine Arts	0.00%	0
Nursing	3.13%	2
Philosophy	0.00%	0
Physical Education Teacher Education	0.00%	0
Physics	0.00%	0
Physics - Secondary Education	0.00%	0
Political Science - includes Pre-Law	0.00%	0
Psychology	6.25%	4
Public Health	3.13%	2
Recreation Services Management	1.56%	1
Rehabilitative and Human Services	0.00%	0
Social Studies	0.00%	0
Social Work	7.81%	5
Sociology	0.00%	0
Spanish	0.00%	0
Spanish - Secondary Education	0.00%	0
Special Education	0.00%	0
Special Education PK-4 and Early Childhood	0.00%	0
Special Education PK-8 and Middle Level	0.00%	0
Speech Language Pathology	4.69%	3
Sport Management	3.13%	2
Theatre	0.00%	0
TOTAL		64

### Q3 What is your general attitude toward ESU?



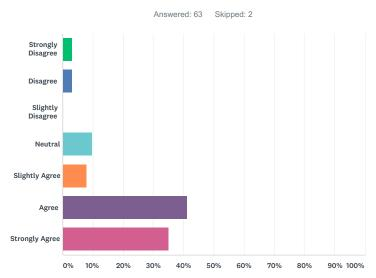
ANSWER CHOICES	RESPONSES	
Very Positive	28.57%	18
Positive	49.21%	31
Slightly Disagree	1.59%	1
Neutral	7.94%	5
Negative	12.70%	8
Very Negative	0.00%	0
I'm not sure.	0.00%	0
TOTAL		63

## Q4 If I had to do it again, I would choose ESU for my undergraduate education.



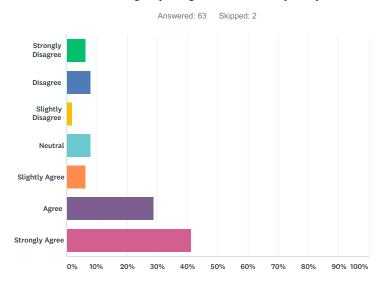
ANSWER CHOICES	RESPONSES	
Strongly Disagree	6.35%	4
Disagree	6.35%	4
Slightly Disagree	7.94%	5
Neutral	7.94%	5
Slightly Agree	14.29%	9
Agree	26.98%	17
Strongly Agree	30.16%	19
TOTAL		63

### Q5 Attending ESU was a good decision for me.



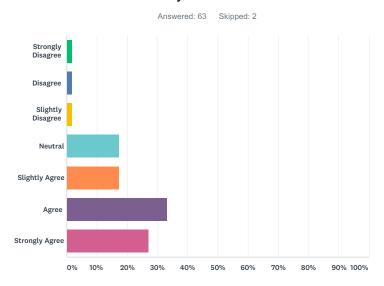
ANSWER CHOICES	RESPONSES	
Strongly Disagree	3.17%	2
Disagree	3.17%	2
Slightly Disagree	0.00%	0
Neutral	9.52%	6
Slightly Agree	7.94%	5
Agree	41.27%	26
Strongly Agree	34.92%	22
TOTAL		63

## Q6 My primary academic advisor at ESU guided my progress toward obtaining my degree in a timely way.



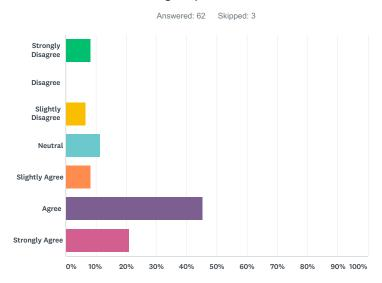
ANSWER CHOICES	RESPONSES	
Strongly Disagree	6.35%	4
Disagree	7.94%	5
Slightly Disagree	1.59%	1
Neutral	7.94%	5
Slightly Agree	6.35%	4
Agree	28.57%	18
Strongly Agree	41.27%	26
TOTAL		63

### Q7 Diversity is valued at ESU.



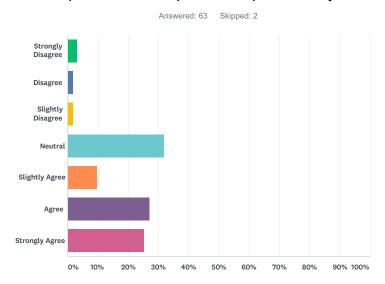
ANSWER CHOICES	RESPONSES	
Strongly Disagree	1.59%	1
Disagree	1.59%	1
Slightly Disagree	1.59%	1
Neutral	17.46%	11
Slightly Agree	17.46%	11
Agree	33.33%	21
Strongly Agree	26.98%	17
TOTAL		63

Q8 At ESU, students respect other students belonging to different racial and ethnic groups than their own.



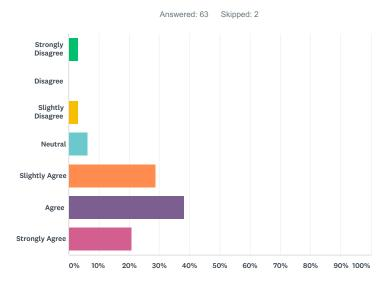
ANSWER CHOICES	RESPONSES	
Strongly Disagree	8.06%	5
Disagree	0.00%	0
Slightly Disagree	6.45%	4
Neutral	11.29%	7
Slightly Agree	8.06%	5
Agree	45.16%	28
Strongly Agree	20.97%	13
TOTAL		62

Q9 My ESU experiences outside of the classroom (e.g. clubs, sports, dorm life, on-campus job, volunteering, etc.) have contributed to my personal development in a positive way.



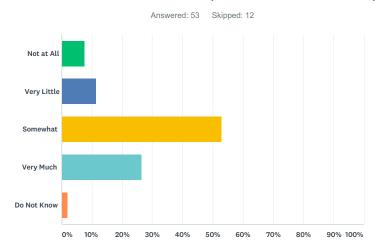
ANSWER CHOICES	RESPONSES	
Strongly Disagree	3.17%	2
Disagree	1.59%	1
Slightly Disagree	1.59%	1
Neutral	31.75%	20
Slightly Agree	9.52%	6
Agree	26.98%	17
Strongly Agree	25.40%	16
TOTAL		63

### Q10 My experiences while at ESU enhanced my ability to think creatively.



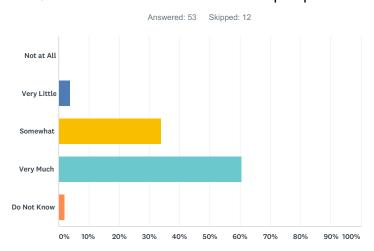
ANSWER CHOICES	RESPONSES	
Strongly Disagree	3.17%	2
Disagree	0.00%	0
Slightly Disagree	3.17%	2
Neutral	6.35%	4
Slightly Agree	28.57%	18
Agree	38.10%	24
Strongly Agree	20.63%	13
TOTAL		63

### Q11 Understand local, state, national political institutions and processes



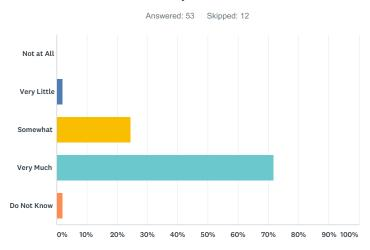
ANSWER CHOICES	RESPONSES	
Not at All	7.55%	4
Very Little	11.32%	6
Somewhat	52.83%	28
Very Much	26.42%	14
Do Not Know	1.89%	1
TOTAL		53

### Q12 Understand diverse views and perspectives



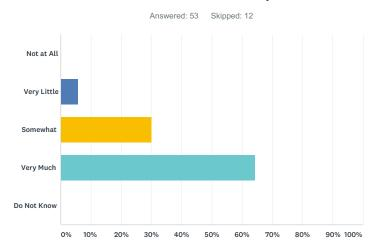
ANSWER CHOICES	RESPONSES	
Not at All	0.00%	0
Very Little	3.77%	2
Somewhat	33.96%	18
Very Much	60.38%	32
Do Not Know	1.89%	1
TOTAL		53

## Q13 Exhibit tolerance for the beliefs and practices of those different than you



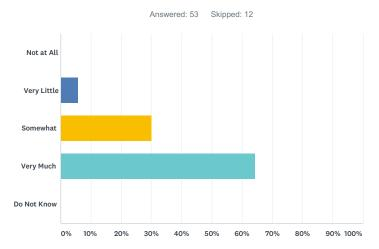
ANSWER CHOICES	RESPONSES	
Not at All	0.00%	0
Very Little	1.89%	1
Somewhat	24.53%	13
Very Much	71.70%	38
Do Not Know	1.89%	1
TOTAL		53

## Q14 Understand what it means to be a responsible citizen of a globally interconnected society



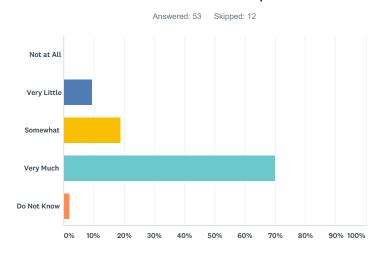
ANSWER CHOICES	RESPONSES	
Not at All	0.00%	0
Very Little	5.66%	3
Somewhat	30.19%	16
Very Much	64.15%	34
Do Not Know	0.00%	0
TOTAL		53

### Q15 Accurately identify a problem or an issue



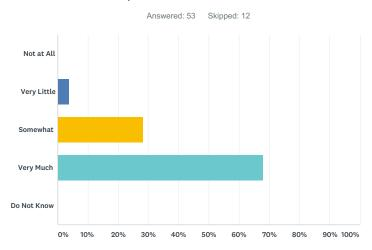
ANSWER CHOICES	RESPONSES	
Not at All	0.00%	0
Very Little	5.66%	3
Somewhat	30.19%	16
Very Much	64.15%	34
Do Not Know	0.00%	0
TOTAL		53

### Q16 Gather information to address a problem or an issue



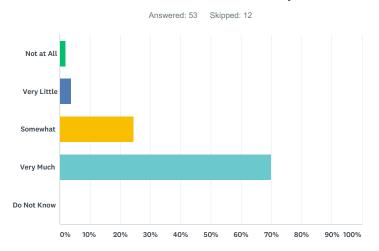
ANSWER CHOICES	RESPONSES	
Not at All	0.00%	0
Very Little	9.43%	5
Somewhat	18.87%	10
Very Much	69.81%	37
Do Not Know	1.89%	1
TOTAL		53

## Q17 Analyze information that has been gathered for addressing a problem or an issue



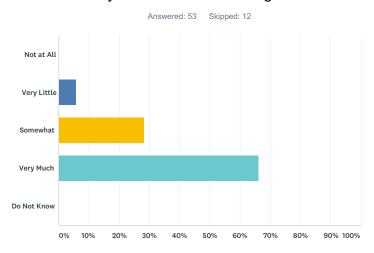
ANSWER CHOICES	RESPONSES	
Not at All	0.00%	0
Very Little	3.77%	2
Somewhat	28.30%	15
Very Much	67.92%	36
Do Not Know	0.00%	0
TOTAL		53

### Q18 Draw conclusions that are based on an analysis of the information



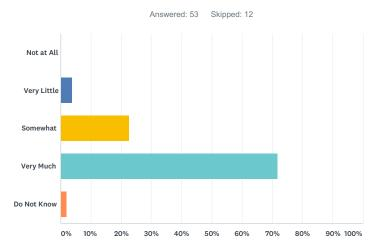
ANSWER CHOICES	RESPONSES	
Not at All	1.89%	1
Very Little	3.77%	2
Somewhat	24.53%	13
Very Much	69.81%	37
Do Not Know	0.00%	0
TOTAL		53

### Q19 Clearly communicate resulting conclusions



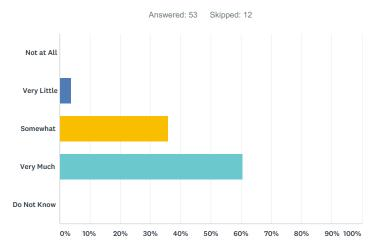
ANSWER CHOICES	RESPONSES	
Not at All	0.00%	0
Very Little	5.66%	3
Somewhat	28.30%	15
Very Much	66.04%	35
Do Not Know	0.00%	0
TOTAL		53

### Q20 Write effectively



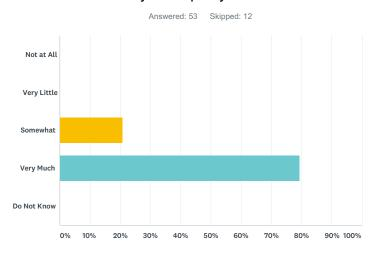
ANSWER CHOICES	RESPONSES	
Not at All	0.00%	0
Very Little	3.77%	2
Somewhat	22.64%	12
Very Much	71.70%	38
Do Not Know	1.89%	1
TOTAL		53

## Q21 Speak effectively (i.e., to large and small groups and making presentations)



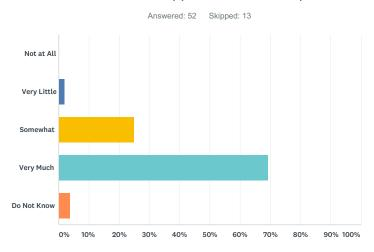
ANSWER CHOICES	RESPONSES	
Not at All	0.00%	0
Very Little	3.77%	2
Somewhat	35.85%	19
Very Much	60.38%	32
Do Not Know	0.00%	0
TOTAL		53

### Q22 Actively and openly listen to others



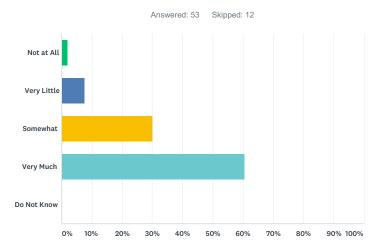
ANSWER CHOICES	RESPONSES	
Not at All	0.00%	0
Very Little	0.00%	0
Somewhat	20.75%	11
Very Much	79.25%	42
Do Not Know	0.00%	0
TOTAL		53

## Q23 Acquire relevant information through active reading comprehension and accurate application of concepts



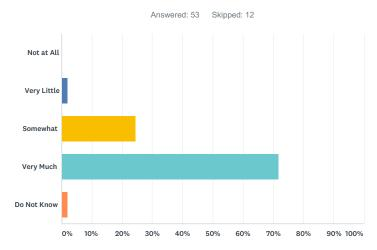
ANSWER CHOICES	RESPONSES	
Not at All	0.00%	0
Very Little	1.92%	1
Somewhat	25.00%	13
Very Much	69.23%	36
Do Not Know	3.85%	2
TOTAL		52

## Q24 Employ a variety of organizational strategies such as pre-writing or brainstorming to help to convey a clear message



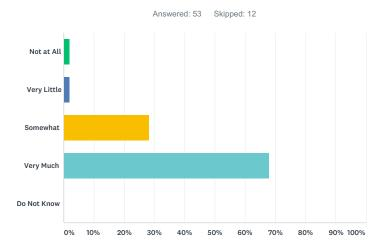
ANSWER CHOICES	RESPONSES	
Not at All	1.89%	1
Very Little	7.55%	4
Somewhat	30.19%	16
Very Much	60.38%	32
Do Not Know	0.00%	0
TOTAL		53

## Q25 Present organized information effectively using pertinent facts and clear languages



ANSWER CHOICES	RESPONSES	
Not at All	0.00%	0
Very Little	1.89%	1
Somewhat	24.53%	13
Very Much	71.70%	38
Do Not Know	1.89%	1
TOTAL		53

## Q26 Create and distribute information and knowledge effectively using multiple communication forms (i.e., text, video, graphics, etc.)



ANSWER CHOICES	RESPONSES	
Not at All	1.89%	1
Very Little	1.89%	1
Somewhat	28.30%	15
Very Much	67.92%	36
Do Not Know	0.00%	0
TOTAL		53

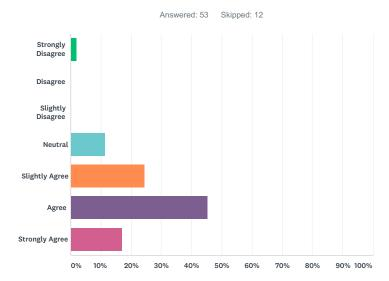
Q27 Describe the quality of your relationships with ESU administrative personnel (e.g. non-faculty) and offices. For example, describe a memorable interaction with ESU staff or office. Please be specific in your comments.

Answered: 30 Skipped: 35

Q28 The University and local community offer a variety of opportunities that make the ESU experience unique. What would you tell a new student to do before they graduate in order to have the best ESU experience possible?

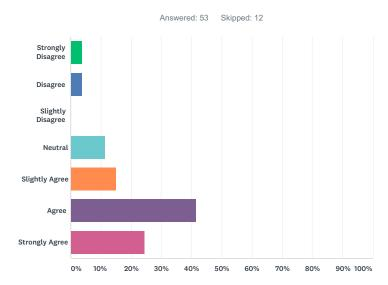
Answered: 32 Skipped: 33

Q29 When faced with an ambiguous or complex issue, I am confident I have developed the skills while at ESU to evaluate the issue effectively.



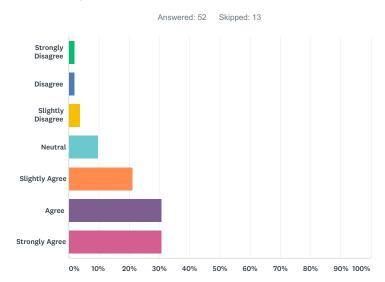
ANSWER CHOICES	RESPONSES	
Strongly Disagree	1.89%	1
Disagree	0.00%	0
Slightly Disagree	0.00%	0
Neutral	11.32%	6
Slightly Agree	24.53%	13
Agree	45.28%	24
Strongly Agree	16.98%	9
TOTAL		53

### Q30 The quality of academic advising I received at ESU was beneficial to me.



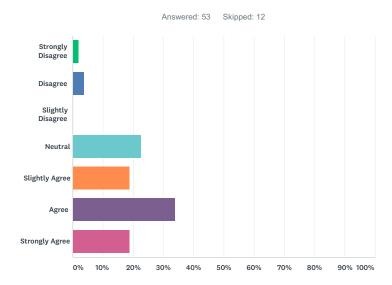
ANSWER CHOICES	RESPONSES	
Strongly Disagree	3.77%	2
Disagree	3.77%	2
Slightly Disagree	0.00%	0
Neutral	11.32%	6
Slightly Agree	15.09%	8
Agree	41.51%	22
Strongly Agree	24.53%	13
TOTAL		53

### Q31 I would recommend ESU to others.



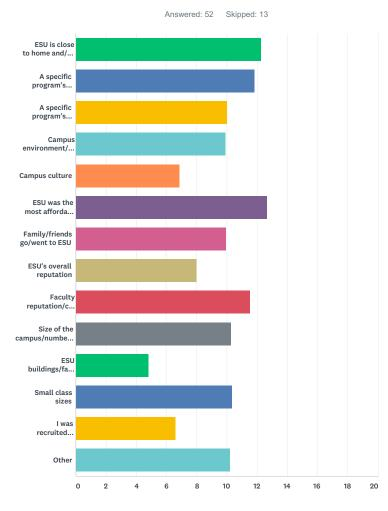
ANSWER CHOICES	RESPONSES	
Strongly Disagree	1.92%	1
Disagree	1.92%	1
Slightly Disagree	3.85%	2
Neutral	9.62%	5
Slightly Agree	21.15%	11
Agree	30.77%	16
Strongly Agree	30.77%	16
TOTAL		52

## Q32 I am competitive with graduates who have received similar degrees from other institutions.



ANSWER CHOICES	RESPONSES	
Strongly Disagree	1.89%	1
Disagree	3.77%	2
Slightly Disagree	0.00%	0
Neutral	22.64%	12
Slightly Agree	18.87%	10
Agree	33.96%	18
Strongly Agree	18.87%	10
TOTAL		53

### Q33 Why did you select ESU? (Please rate your top 3 reasons.)

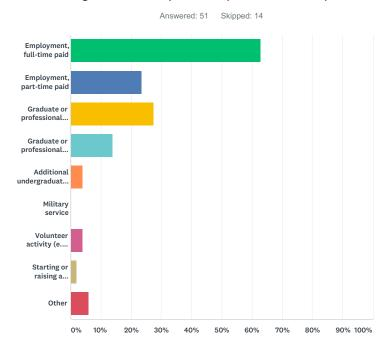


	1	2	3	4	5	6	7	8	9	10	11	12	13	1
ESU is close to home and/or work	47.22% 17	27.78% 10	11.11% 4	2.78% 1	2.78%	0.00%	0.00%	0.00%	0.00%	0.00%	0.00%	0.00%	2.78%	
A specific program's availability	29.17% 7	20.83% 5	29.17% 7	8.33% 2	4.17% 1	0.00%	0.00%	0.00%	0.00%	0.00%	0.00%	4.17% 1	4.17% 1	
A specific program's reputation	15.38% 2	15.38% 2	23.08% 3	7.69% 1	0.00%	15.38% 2	7.69% 1	0.00%	0.00%	0.00%	0.00%	0.00%	7.69% 1	
Campus environment/atmosphere	26.67% 4	13.33% 2	20.00%	6.67% 1	0.00%	0.00%	6.67% 1	0.00%	0.00%	6.67% 1	6.67% 1	0.00%	6.67% 1	
Campus culture	0.00%	12.50% 1	12.50% 1	0.00%	0.00%	12.50% 1	0.00%	12.50% 1	0.00%	25.00% 2	0.00%	12.50% 1	0.00%	1
ESU was the most affordable option	36.67% 11	40.00% 12	13.33% 4	3.33% 1	0.00%	0.00%	3.33% 1	0.00%	0.00%	0.00%	0.00%	3.33% 1	0.00%	
Family/friends go/went to ESU	11.76% 2	23.53% 4	23.53% 4	11.76% 2	0.00%	0.00%	0.00%	5.88% 1	0.00%	5.88% 1	5.88% 1	0.00%	5.88% 1	
ESU's overall reputation	0.00%	11.11% 1	22.22% 2	0.00%	11.11% 1	0.00%	0.00%	11.11% 1	11.11% 1	11.11% 1	11.11% 1	11.11% 1	0.00%	
Faculty reputation/credentials	0.00%	33.33% 3	33.33% 3	0.00%	22.22% 2	11.11% 1	0.00%	0.00%	0.00%	0.00%	0.00%	0.00%	0.00%	
Size of the campus/number of students	0.00%	21.43% 3	28.57% 4	7.14% 1	0.00%	14.29% 2	14.29% 2	7.14% 1	0.00%	7.14% 1	0.00%	0.00%	0.00%	
ESU buildings/facilities/labs	0.00%	0.00%	0.00%	0.00%	0.00%	0.00%	0.00%	0.00%	40.00% 2	20.00%	20.00%	20.00% 1	0.00%	
Small class sizes	0.00%	11.76% 2	58.82% 10	0.00%	0.00%	0.00%	5.88% 1	5.88% 1	11.76% 2	0.00%	0.00%	5.88% 1	0.00%	
I was recruited for/wanted to be part of an athletic team	12.50% 1	12.50% 1	0.00%	0.00%	0.00%	0.00%	0.00%	12.50% 1	12.50% 1	12.50% 1	12.50% 1	0.00%	25.00% 2	
Other	33.33% 3	11.11% 1	22.22% 2	0.00%	0.00%	0.00%	11.11% 1	0.00%	0.00%	0.00%	11.11% 1	0.00%	0.00%	1

## Q34 Please list what you believe are 2-3 strengths of your ESU education.

Answered: 29 Skipped: 36

## Q35 What is MOST LIKELY to be your PRINCIPAL activity upon graduation? (Select up to two below).



ANSWER CHOICES	RESPONSES	
Employment, full-time paid	62.75%	32
Employment, part-time paid	23.53%	12
Graduate or professional school, full-time	27.45%	14
Graduate or professional school, part-time	13.73%	7
Additional undergraduate coursework	3.92%	2
Military service	0.00%	0
Volunteer activity (e.g., Peace Corps)	3.92%	2
Starting or raising a family	1.96%	1
Other	5.88%	3
Total Respondents: 51		

## Q36 Please share an additional impressions or opinions you have regarding ESU.

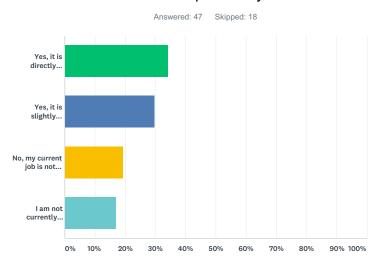
Answered: 19 Skipped: 46

### Q37 Please describe your post-graduation employment situation.

Answered: 26 Skipped: 39

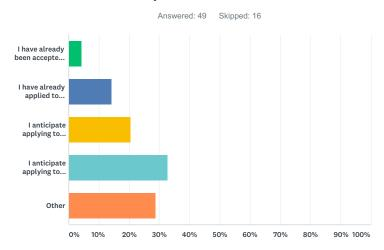
ANSWER CHOICES	RESPONSES	
Organization:	100.00%	26
Job Title:	88.46%	23
Salary:	61.54%	16
How long have you held the position?	84.62%	22

## Q38 Would you say your current job is related to the primary major you indicated previously?



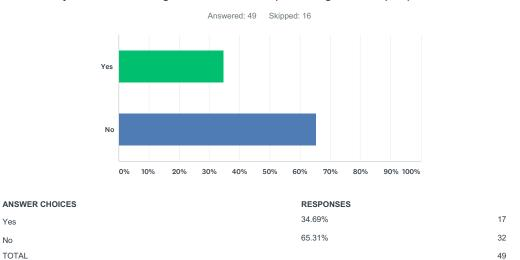
ANSWER CHOICES	RESPONSES	
Yes, it is directly related to my major	34.04%	16
Yes, it is slightly related to my major	29.79%	14
No, my current job is not related to my major	19.15%	9
I am not currently employed	17.02%	8
TOTAL		47

## Q39 Please select the statement that best matches your plans to further your education:



ANSWER CHOICES	RESPONSES	
I have already been accepted into graduate or professional school.	4.08%	2
I have already applied to graduate or professional school, though I have not yet been accepted.	14.29%	7
I anticipate applying to graduate or professional school within the next year.	20.41%	10
I anticipate applying to graduate or professional school within the next five years.	32.65%	16
Other	28.57%	14
TOTAL		49

### Q40 Have you used the ESU Career Development Center as a resource for your career or graduate school planning and/or preparation?



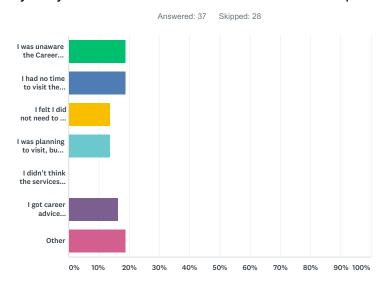
No

## Q41 Please choose from among the following options that apply to you, and describe your experience(s) with the Career Development Center

Answered: 11 Skipped: 54

ANSWER CHOICES	RESPONS	SES
My overall experiences with the Career Development Center were positive. Here is an example of my experiences	81.82%	9
My overall experiences with the Career Development Center were negative. Here is an example of my experiences:	36.36%	4
My overall experiences with the Career Development Center were neither positive nor negative. Here is an example of my	54.55%	6

### Q42 Why did you choose NOT to use the Career Development Center?



ANSWER CHOICES	RESPONSES	
I was unaware the Career Development Center existed	18.92%	7
I had no time to visit the Career Development Center	18.92%	7
I felt I did not need to use the Career Development Center	13.51%	5
I was planning to visit, but I never got around to it	13.51%	5
I didn't think the services they offered would be helpful	0.00%	0
I got career advice elsewhere, such as from a major professor	16.22%	6
Other	18.92%	7
TOTAL		37

## Q43 Please provide up to 3 suggestions to improve ESU's Career Development Center.

Answered: 10 Skipped: 55

ANSWER CHOICES	RESPONSES	
Suggestion 1	100.00%	10
Suggestion 2	70.00%	7
Suggestion 3	60.00%	6